
# Entity Life Cycle In Search Centric Knowledge Graphs

#### By Amgad Madkour

Data & Applied Scientist Microsoft

### Outline



3

#### Introduction

Introduce search centric knowledge graphs and highlight how different they are from other graphs.

#### Entity Life Cycle

Present the life cycle of an entity including crawling, extraction, ingestion, and publishing.

#### Showcases

Demonstrate some of the different experiences generated for an entity.



Introduction

# **Entity Experience**

- Entity-based results are becoming an integral part of the search experience.
- Search companies highly rely on knowledge graphs for building rich search experiences.
- An entity experience includes **factual**, **textual**, **and** video information.

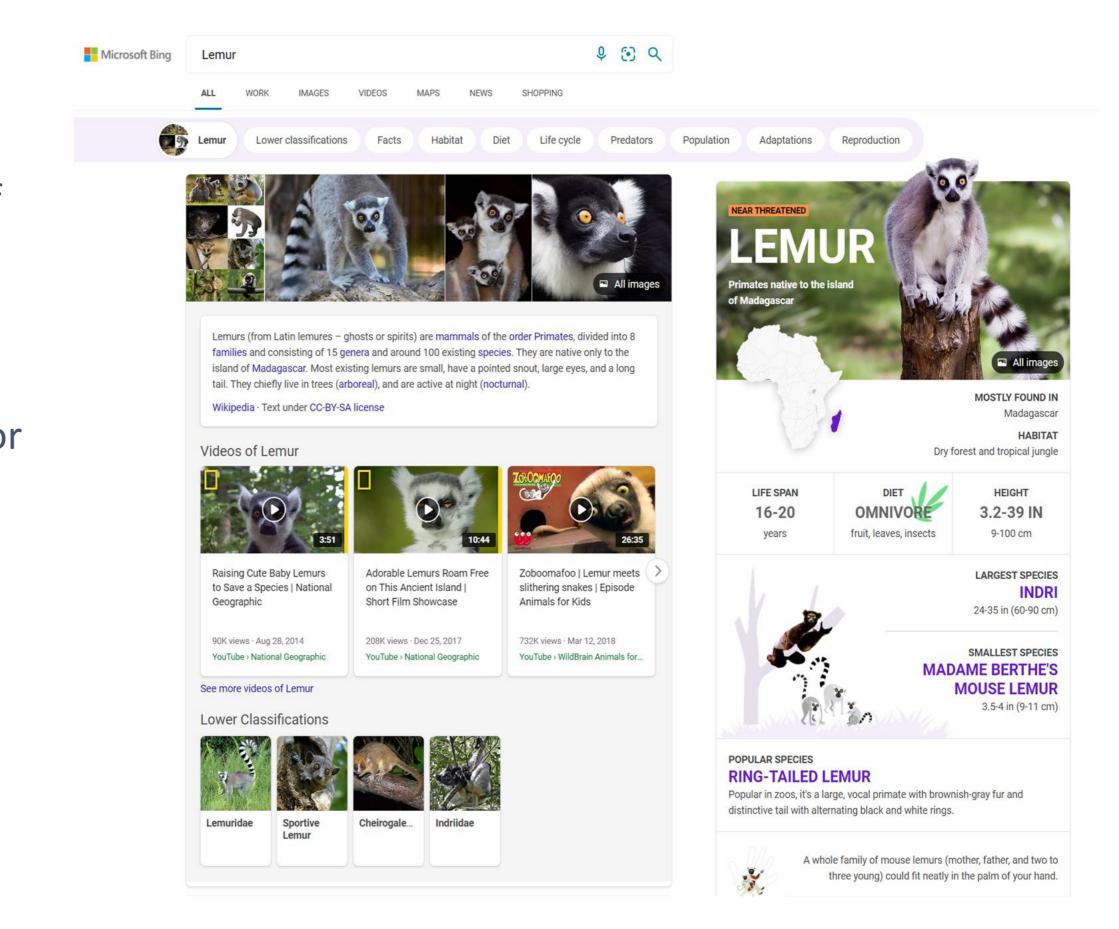


Figure: Entity experience for the Lemur that includes description, videos and a knowledge card



### **Customer Obsession**

- Search centric knowledge graphs are built around entities that bring value to the search customer.
- Knowledge graphs are considered a mean and not a **goal** for many companies.
- The **relevance** and **quality** of the data is more important than the **amount of information** about an entity.





# Entity Life Cycle

#### **Overview**

- An entity passes through a series of stages to be onboarded into a knowledge graph.
- The life cycle stages are **crawling**, extraction, ingestion, and publishing.
- In this talk, the focus will be on the fundamental components of the entity life cycle only.

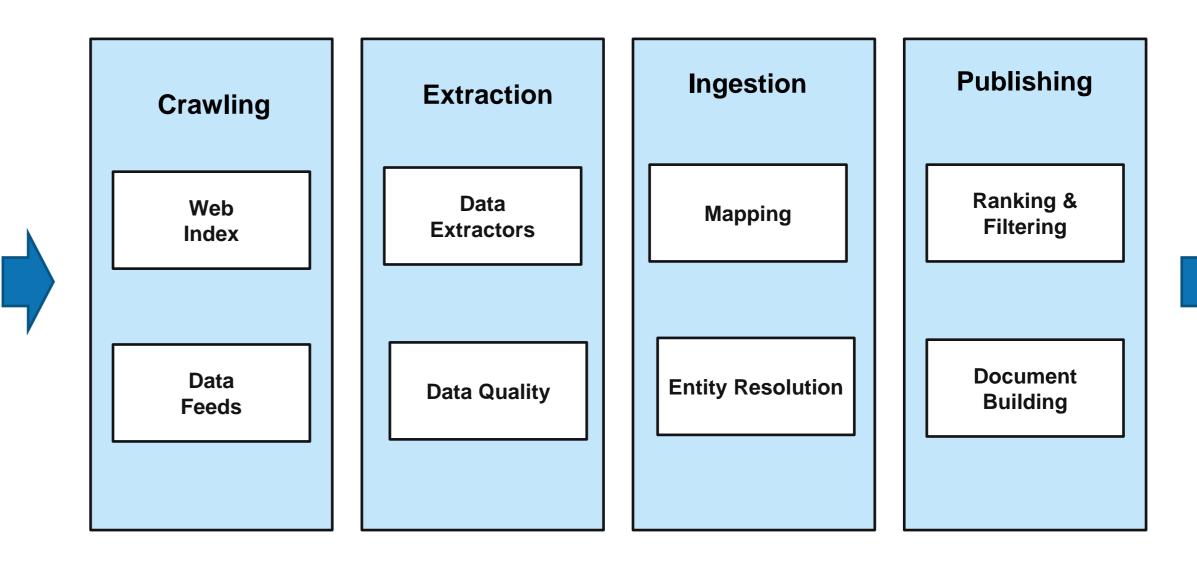


Figure: The fundamental stages of an entity's life cycle





# Crawling

- Entities are discovered from hundred of sources.
- The **web index** is one rich source for entities.
- Entities not in the index can be **crawled** separately.
- Data feeds provided by partners are another sources of entity information.

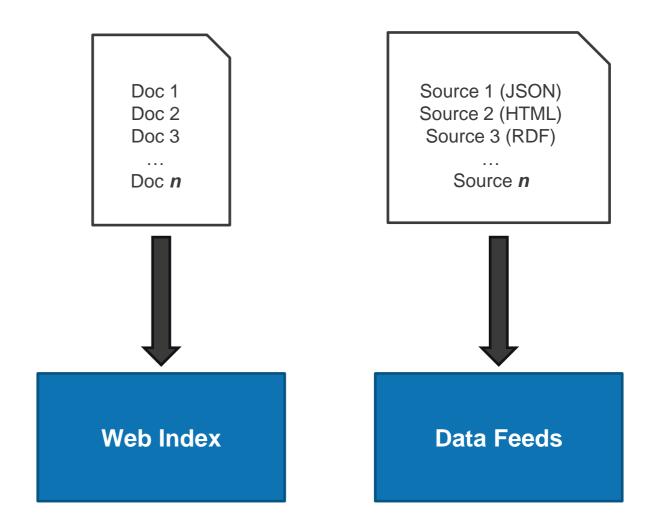


Figure: The input sources could be from a web index (documents), or data feeds (JSON,HTML, RDF)



### Extraction

- Once a source is available, the extraction converts data into **RDF** (i.e. **Subject**, **Predicate**, **Object**).
- **Data extractors** utilize machine learning techniques to handle different sources.
- **Data quality** is *mainly* employed during the extraction stage where **pre-specified rules** and **machine learning** are used to normalize and clean the data.
- Some **pre-specified rules** are expressed in **SPARQL**.

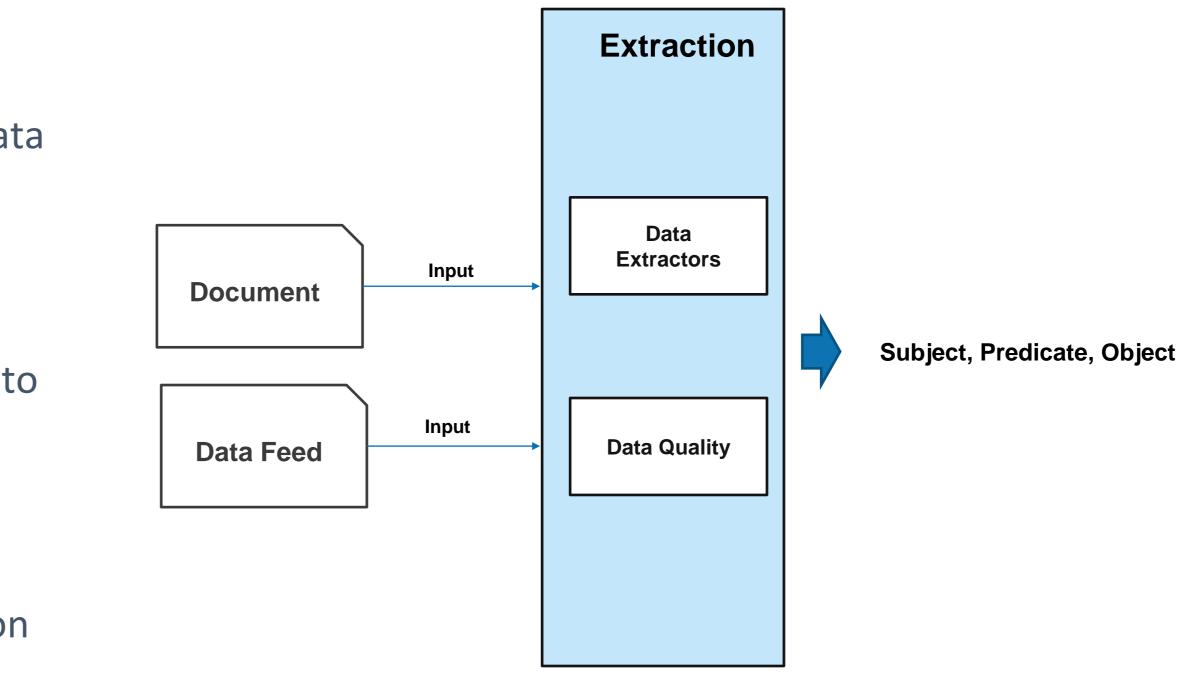


Figure: The extraction stage takes documents and feeds sources as input and creates triples as output



Knowledge Graph

### Ingestion

- The ingestion phase includes **mapping** and **entity** resolution.
- The mapping component connects the **predicates of** the source to ones defined by the ontology of the knowledge graph.
- Entity resolution uses the mapping to **match entities** from the **source** against the **knowledge graph**.
- Hybrid approaches (**rule-based** and **machine learning**) are usually employed by both components.

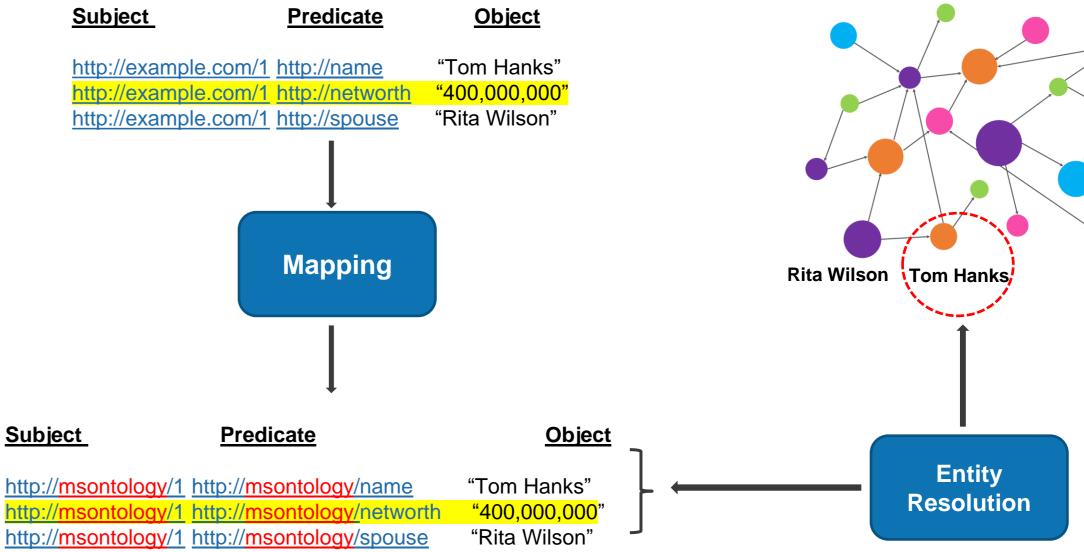


Figure: Example of adding Tom Hanks net worth from one of the sources to the knowledge graph using mapping and entity resolution





# Publishing

- Entities are ranked and filtered according to multiple aspects
  - (e.g., source, predicate, market information)
- Entities are published as a **serialized** and **size bounded** document of facts using a **document builder**.
- This **document** is **replicated** across multiple **data centers** in order to be served in a matter of milliseconds.

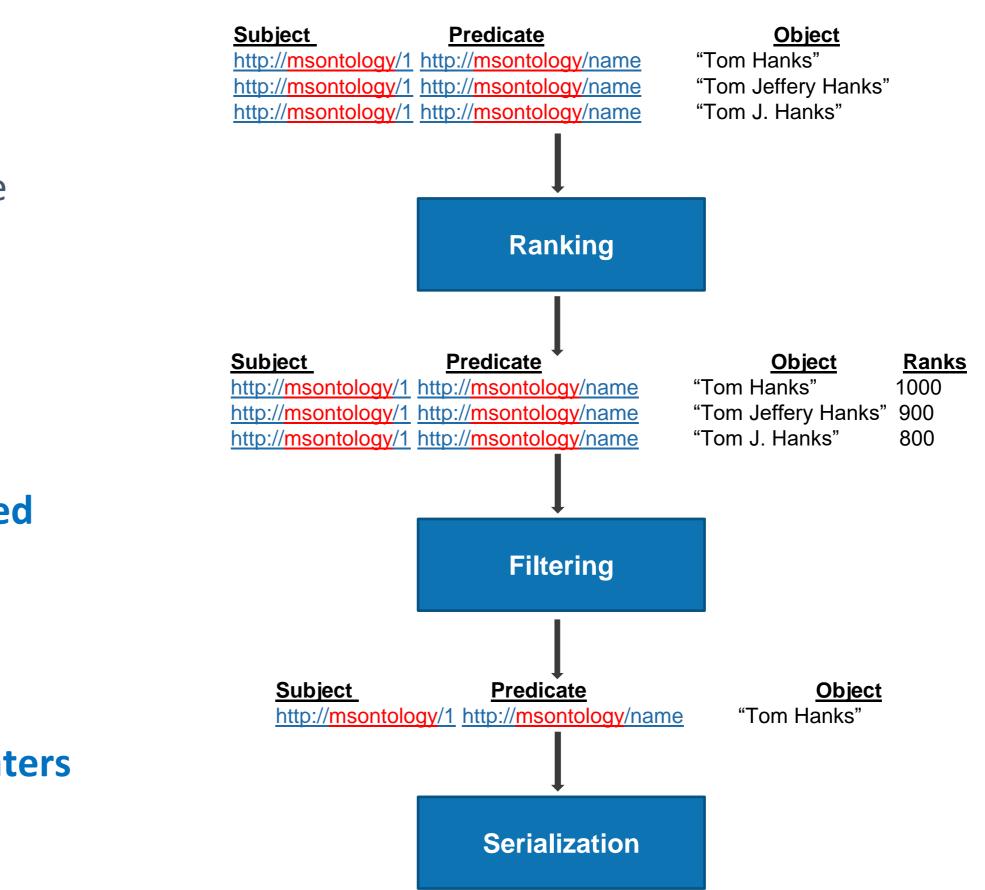


Figure: Entity facts pass through ranking, filtering, and serialization stages



The Knowledge Graph Conference

# **Multilingual Aspect**

- A source (e.g. Wikipedia) can supply facts in multiple languages.
- There are hundreds of languages that can have graph indicating **different** or the **same** set of **facts** about an
- **Selectivity** about the information in the graph and processed in every update is **mandatory**.
- Consolidation techniques on an entity level can help reduce the consumed resources of an entity.

#### **English Market**

#### **Arabic Market**

hs	Subject	<b>Predicate</b>	<u>Object</u>	Subject	<b>Predicate</b>	<u>Object</u>
n entity.	http://example.co	om/1 http://name om/1 http://networth	"Tom Hanks" "400,000,000"	http://example.co http://example.co	om/1 http://name om/1 http://networth	"توم هائک <i>س</i> " 400,000,000

Figure: The same fact about an entity could be redundantly stored in two separate sources, resulting in two facts in the knowledge graph





The Knowledge Graph



### Tabs

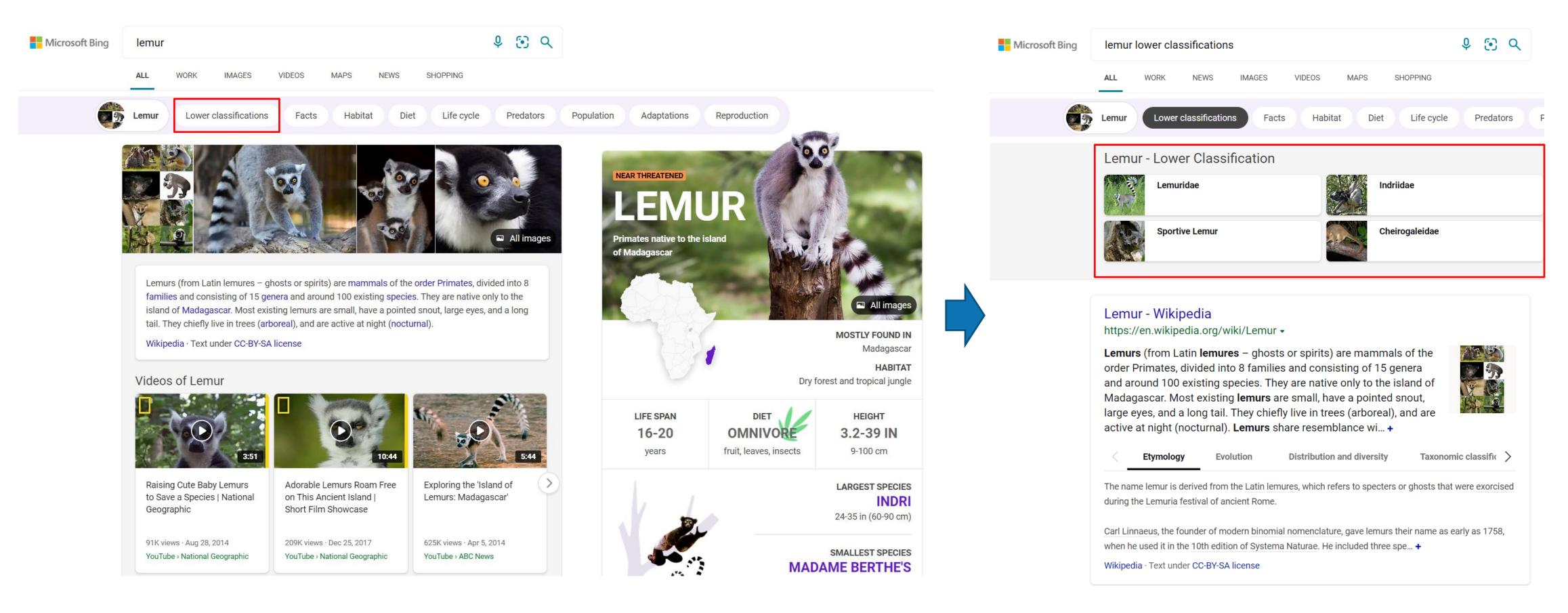


Figure: The lower classification of the Lemur entity is exposed in the Lemur entity experience



The Knowledge Graph Conference

### **Entity Carousel**

Microsoft Bing	united states presidents								
	ALL	WORK	NEWS	IMAGES	VIDEOS	MAPS	SHOPPING		

Also try: list us presidents in order · list of all us presidents in order

#### United States - Presidents









Joe Biden Since 2021

 Donald Trump
 Ba

 2017 - 2021
 20

 Barack Obama
 George W. Bu

 2009 - 2017
 2001 - 2009

 George W. Bush
 Bill Clinton

 2001 - 2009
 1993 - 2001

#### List of presidents of the United States - Wikipedia

https://en.wikipedia.org/wiki/List\_of\_Presidents\_of\_the\_United\_States -

84 rows · Apr 12, 2003 · The **president** of the **United States** is the head of state and head of government of the United ...

PRESIDENCY	PRESIDENCY	PRESIDENT	PARTY
46	January 20, 2021 – Incumbent	Joe Biden	Democratio
45	January 20, 2017 – January 20, 2021	Donald Trump	Republican
44	January 20, 2009 - January 20, 2017	Barack Obama	Democratio
43	January 20, 2001 – January 20, 2009	George W. Bush	Republican

See all 84 rows on en.wikipedia.org

#### Presidents | The White House

https://www.whitehouse.gov/about-the-white-house/presidents -

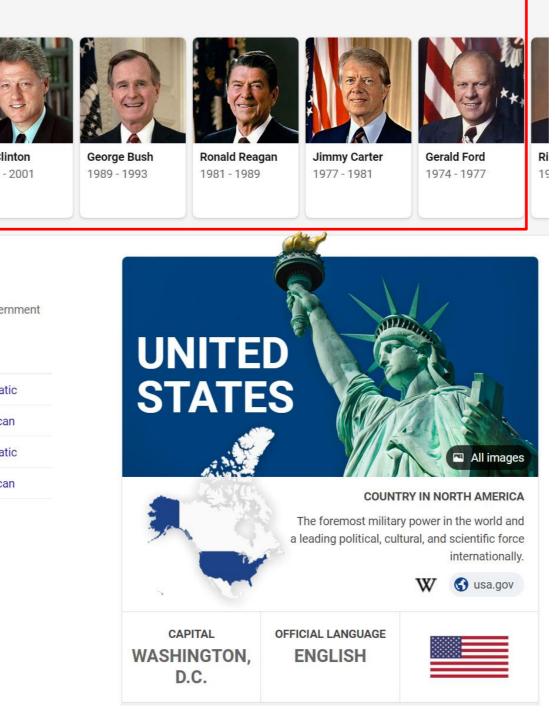
- George Washington. The 1st President of the United States.
- John Adams. The 2nd President of the United States.
- Thomas Jefferson. The 3rd President of the United States.

• James Madison. The 4th President of the United States.

See full list on whitehouse.gov

Figure: The carousel experience for the "United states presidents" query

Q





The Knowledge Graph Conference

### **Fact Gamification**

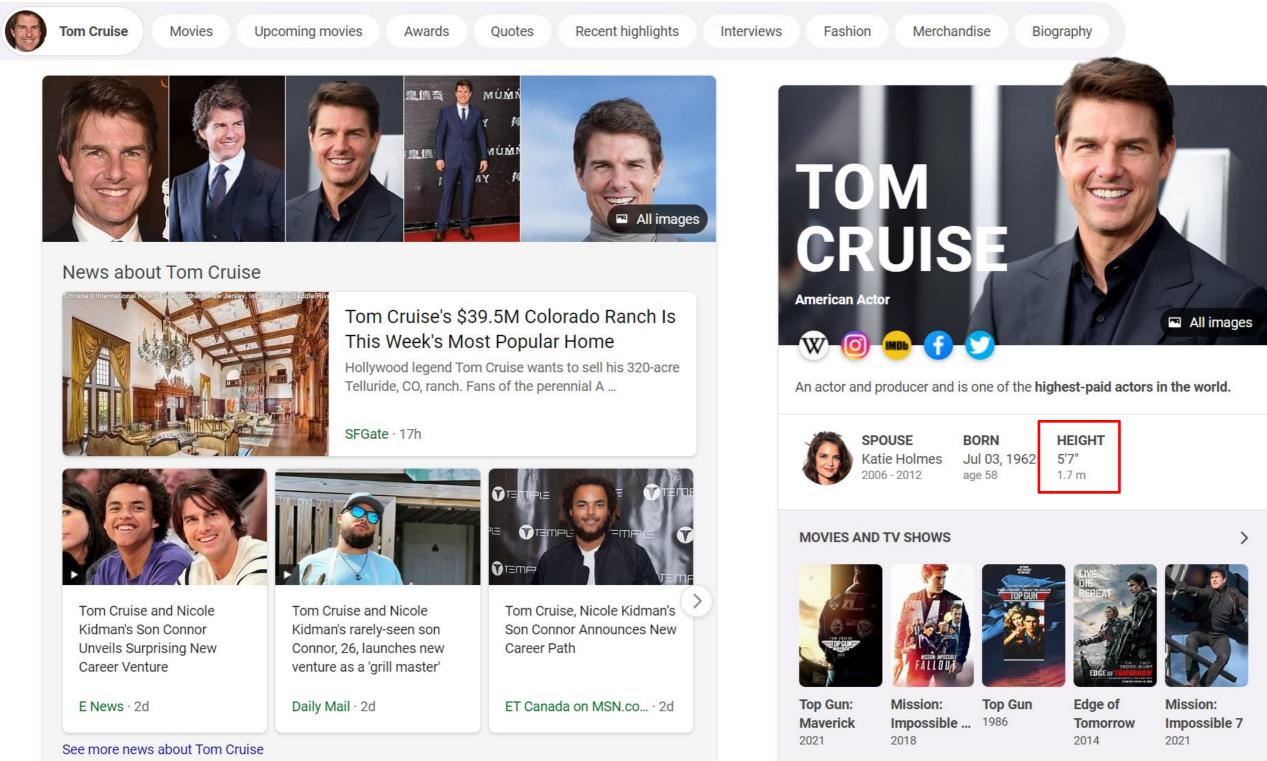
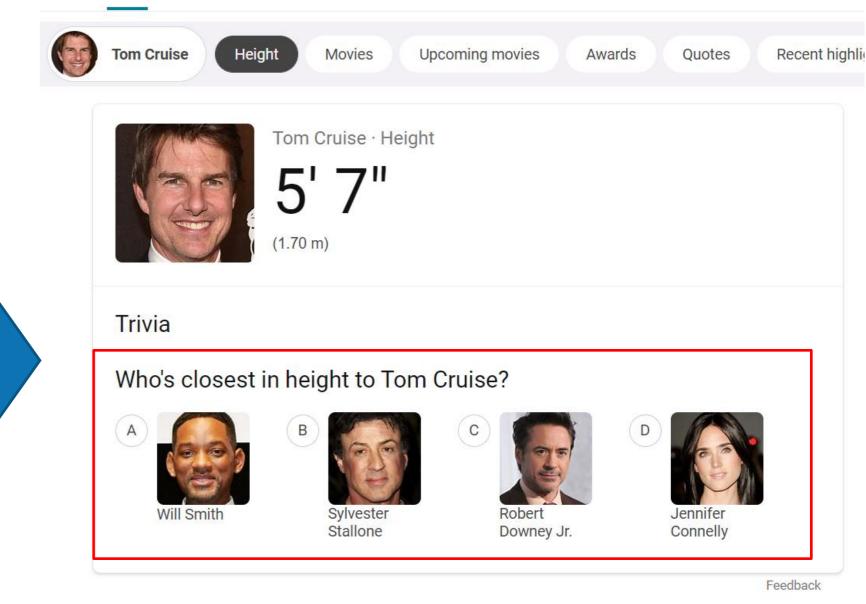
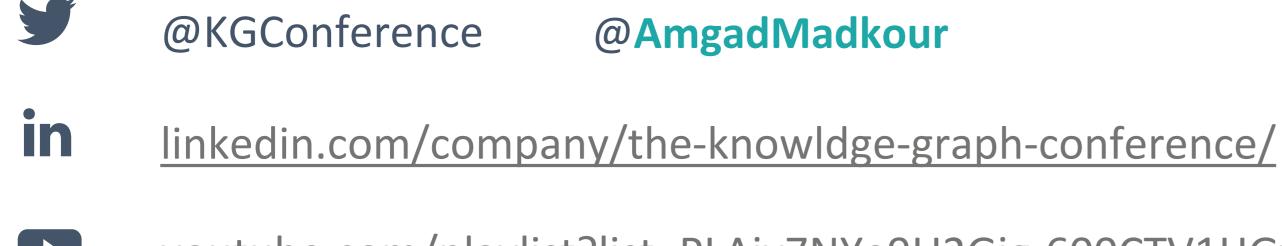


Figure: An entity fact is used to show facts about other entities (e.g. via trivia Q/A)





#### Join the Conversation



youtube.com/playlist?list=PLAiy7NYe9U2Gjg-600CTV1HGypiF95d D 

### #KGC2021



The

